#### **Features**

- Ultra High Efficiency (Up to 93.5%)
- Ultra High Input Voltage (249~528Vac)
- Constant Voltage Output
- Input Surge Protection: 6kV line-line, 10kV line-earth
- All-Around Protection: OCP, SCP, OTP, OVP
- Input UVP and Input OVP
- Waterproof (IP67)
- SELV Output
- Suitable for Independent Use
- 5 years warranty





### **Description**

The *ESV-600SxxxSV* series is a 600W, constant-voltage IP67 LED driver that operates from 249~528 Vac input with excellent power factor. It is created for many lighting applications including horticulture and sports. The high efficiency of these drivers enables them to run cooler, significantly improving reliability and extending product life. To ensure trouble-free operation, protection is provided against input surge, input under voltage, input over voltage, over current, output over voltage, short circuit, and over temperature.

#### **Models**

Output	Input	Output Max.	Typical	Power Factor		Model Number	
Voltage	Voltage Range(1)	Current Range	Output Power	Efficiency (2)	277Vac	480Vac	(3)
48 Vdc	249~528Vac 352~500Vdc	0 ~ 12.5 A	600 W	93.0%	0.95	0.90	ESV-600S048SV
54 Vdc	249~528Vac 352~500Vdc	0 ~ 11.2 A	600 W	93.5%	0.95	0.90	ESV-600S054SV

Notes: (1) Certified voltage range: 277-480Vac or 352-500Vdc.

- (2) Measured at 100% load and 480Vac input (see below "General Specifications" for details).
- (3) SELV output.

## **Input Specifications**

Parameter	Min.	Min. Typ. Max. No		Notes
Input Voltage	249 Vac	-	528 Vac	
Input Frequency	47 Hz	-	63 Hz	
Leakage Current	-	-	0.7 mA	At 480Vac/60Hz input
Input AC Current	-	-	2.50 A	Measured at 100% load and 277 Vac input.
Input AC Current	-	-	1.45 A	Measured at 100% load and 480 Vac input.
Inrush Current(I <sup>2</sup> t)	-	-	24.3 A <sup>2</sup> s	At 480Vac input, 25°C cold start, duration = 896 μs, 10%lpk-10%lpk. See Inrush Current Waveform for the details.

1/7



Rev. A

**Input Specifications (Continued)** 

Parameter	Min.	Тур.	Max.	Notes	
PF	0.90	ı	-	At 277-480Vac, 50-60Hz, 60%-100% load (360-600W)	
THD	-	-	20%		

**Output Specifications** 

Parameter		Min.	Typ. Max.		Notes	
Output Voltage Tolerance		-2.5%Vo	-	2.5%Vo	At 100% load condition	
Output Voltage Ripple (pk-pk)		-	-	2%Vo	At 0% - 100% load condition. Measured by 20 MHz bandwidth oscilloscope and the output paralleled a 0.1 uF ceramic capacitor and a 10 uF electrolytic capacitor.	
Output Voltage Overshoot / Undershoot		-	-	5%Vo		
Line Regulati	Line Regulation		-	±0.5%	Measured at 100% load	
Load Regulat	ion	-	-	±1.0%		
Turn on Dolo	y Timo	-	-	0.5 s	Measured at 100% load, 277Vac input	
Turn-on Dela	y riirie	-	-	0.5 s	Measured at 100% load, 480Vac input	
Load	Output Deviation	-	-	5%Vo	R/S: 1 A/µs	
Dynamic Response	Settling Time	-	-	10 ms	Load: 10% ~ 100% load.	
Temperature Coefficient		-	0.03%/°C	-	Case temperature = 0°C~Tc max	

Note: All specifications are typical at 25°C unless otherwise stated.

## **General Specifications**

Parameter	Min.	Тур.	Max.	Notes
Efficiency at 277Vac input: ESV-600S048SV ESV-600S054SV	89.5% 90.0%	91.5% 92.0%	-	Measured at 100% load and steady-state temperature in 25°C ambient; (Efficiency will be about 2.0% lower if measured immediately after startup.)
Efficiency at 347Vac input: ESV-600S048SV ESV-600S054SV	90.5% 91.0%	92.5% 93.0%	1 1 1	Measured at 100% load and steady-state temperature in 25°C ambient; (Efficiency will be about 2.0% lower if measured immediately after startup.)
Efficiency at 480Vac input: ESV-600S048SV ESV-600S054SV	91.0% 91.5%	93.0% 93.5%	1 1	Measured at 100% load and steady-state temperature in 25°C ambient; (Efficiency will be about 2.0% lower if measured immediately after startup.)
МТВБ	-	203,000 Hours	-	Measured at 480Vac input, 80%Load and 25°C ambient temperature (MIL-HDBK-217F)
Lifetime	-	117,000 Hours		Measured at 480Vac input, 80%Load and 70°C case temperature; See lifetime vs. Tc curve for the details

2/7

Rev. A

**General Specifications (Continued)** 

Contoral Opcomoditions		-/		<del>-</del>
Parameter	Min. Typ. Max.		Max.	Notes
Operating Case Temperature for Safety Tc_s	-40 °C	-	+88 °C	
Operating Case Temperature for Warranty Tc_w	-40 °C	-	+70 °C	Case temperature for 5 years warranty. Humidity: 10%RH to 100%RH
Storage Temperature	-40 °C - +		+85 °C	Humidity: 5%RH to 100%RH
Dimensions Inches (L × W × H) Millimeters (L × W × H)	_	.84 × 5.67 × 1.7 250 × 144 × 48.		With mounting ear 10.87 × 5.67 × 1.91 276 × 144 × 48.5
Net Weight	-	3330 g	-	

Note: All specifications are typical at 25 °C unless otherwise stated.

# Safety & EMC Compliance

Safety Category	Standard			
CE	EN61347-1,EN61347-2-13			
EMI Standards	Notes			
EN 55015 <sup>(1)</sup>	Conducted emission Test &Radiated emission Test			
EN 61000-3-2	Harmonic current emissions			
EN 61000-3-3	Voltage fluctuations & flicker			
	ANSI C63.4 Class B			
FCC Part15 <sup>(1)</sup>	This device complies with Part 15 of the FCC Rules. Operation is subject to the following two conditions: [1] this device may not cause harmful interference, and [2] this device must accept any interference received, including interference that may cause undesired operation.			
EMS Standards	Notes			
EN 61000-4-2	Electrostatic Discharge (ESD): 8 kV air discharge, 4 kV contact discharge			
EN 61000-4-3	Radio-Frequency Electromagnetic Field Susceptibility Test-RS			
EN 61000-4-4	Electrical Fast Transient / Burst-EFT			
EN 61000-4-5	Surge Immunity Test: AC Power Line: line to line 6 kV, line to earth 10 kV <sup>(2)</sup>			
EN 61000-4-6	Conducted Radio Frequency Disturbances Test-CS			
EN 61000-4-8	Power Frequency Magnetic Field Test			
EN 61000-4-11	Voltage Dips			
EN 61547	Electromagnetic Immunity Requirements Applies To Lighting Equipment			

**Note:** (1) This LED driver meets the EMI specifications above, but EMI performance of a luminaire that contains it depends also on the other devices connected to the driver and on the fixture itself.

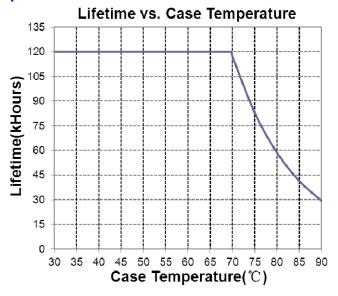
Fax: 86-571-86601139

3/7

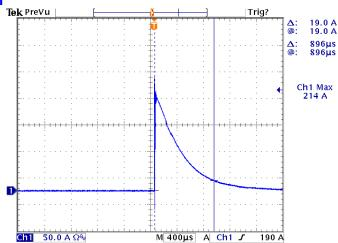
Rev. A

(2) To perform electric strength (hi-pot) testing, the "GDT ground disconnect" (nut and metal lock sheet) on the driver end-cap should be removed temporarily to prevent the internal gas discharge tube from conducting (as allowed by IEC 60598-1 Clause 10.2). After testing is completed, these items must be reinstalled to restore line-to-earth surge protection and secure the end cap.

## Lifetime vs. Case Temperature



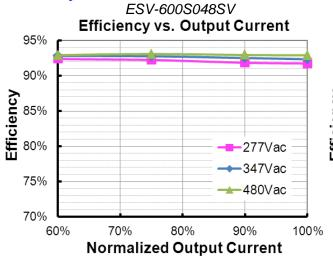
## **Inrush Current Waveform**

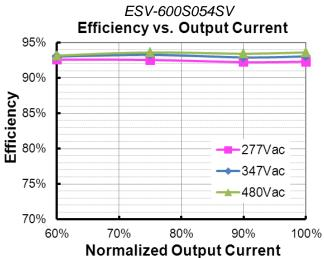


Fax: 86-571-86601139

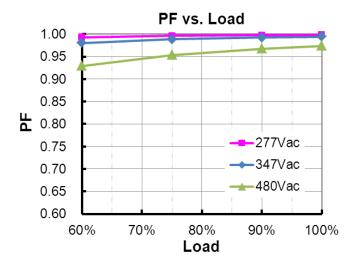
Rev. A

#### Efficiency vs. Load

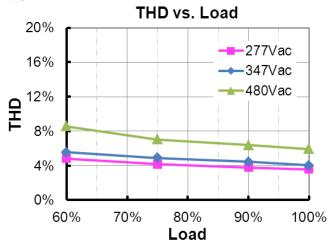




#### **Power Factor**



#### **Total Harmonic Distortion**



5/7

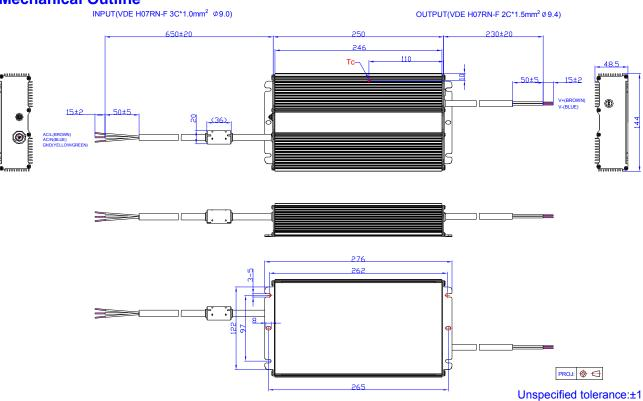
Fax: 86-571-86601139

Rev. A

## **Protection Functions**

Parameter	Notes				
Over Current Protection	Auto Recovery. The driver shall be self-recovery when the fault condition is removed.				
Over Voltage Protection	Limits output voltage at no load and in case the normal voltage limit fails.				
Short Circuit Protection	Auto Recovery. No damage will occur when any output is short circuited. The output shall return to normal when the fault condition is removed.				
Over Temperature Protection	Auto Recovery. Returning to normal after over temperature is removed.				

#### **Mechanical Outline**



# **RoHS Compliance**

Our products comply with the European Directive 2011/65/EU, calling for the elimination of lead and other hazardous substances from electronic products.

Fax: 86-571-86601139

Rev. A

600W Constant Voltage IP67 Driver

**Revision History** 

Change Date	Rev.	Description of Change					
Date		Item	From	То			
2018-07-05	Α	Datasheet Release	/	/			

Fax: 86-571-86601139

Tel: 86-571-56565800

sales@inventronics-co.com