

Harvatek Surface Mount CHIP LEDs Data Sheet B3803FCH-20C000112UE0118

Official Product HT Part No. B3803FCH-20C000112U1875				
Tentative Product	*******	******		
Specifications are subject to changes for improvement without advance notice. Proprietary data, drawings, company confidential all rights reserved.		11/11/2020	Version 1.6	Page 1/15



DISCLAIMER	3
LIFE SUPPORT POLICY	3
PRODUCT SPECIFICATIONS	4
ATTENTION: ELECTROSTATIC DISCHARGE (ESD) PROTECTION	4
LABEL SPECIFICATIONS	5
SPECIFICATIONS RANGE	6
PRODUCT FEATURES	8
ELECTRO-OPTICAL CHARACTERISTICS	8
PACKAGE OUTLINE DIMENSION AND RECOMMENDED SOLDERING PATTERN FOR I	
Soldering	8
CHARACTERISTICS OF B3803FCH	
PRECAUTION FOR USE	10
PACKAGING	11
TAPE DIMENSION	11
REEL DIMENSION	
Packing	12
DRY PACK	13
Baking	13
PRECAUTIONS	13
REFLOW SOLDERING	14
Reworking	14
CLEANING	14
CAUTIONS OF PICK AND PLACE	15
Revise History	15

7				
Official Product	HT Part No. B3803FCH-20C000112U1875			
Tentative Product	*********	*******		
	t to changes for improvement without advance rawings, company confidential all rights reserved.	11/11/2020	Version 1.6	Page 2/15



DISCLAIMER

HARVATEK reserves the right to make changes without further notice to any products herein to improve reliability, function or design. HARVATEK does not assume any liability arising out of the application or use of any product or circuit described herein; neither does it convey any license under its patent rights, nor the rights of others.

Life Support Policy

HARVATEK's products are not authorized for use as critical components in life support devices or systems without the express written approval of the President of HARVATEK or HARVATEK INTERNATIONAL. As used herein:

- 1. Life support devices or systems are devices or systems which, (a) are intended for surgical implant into the body, or (b) support or sustain life, and (c) whose failure to perform when properly used in accordance with instructions for use provided in the labeling, can be reasonably expected to result in a significant injury of the user.
- 2. A critical component in any component of a life support device or system whose failure to perform can be reasonably expected to cause the failure of the life support device or system, or to affect its safety or effectiveness.

7				
Official Product	HT Part No. B3803FCH-20C000112U1875			
Tentative Product	********	******		
	t to changes for improvement without advance awings, company confidential all rights reserved.	11/11/2020	Version 1.6	Page 3/15



Product Specifications

Item	Specification	Material	Quantity
Luminous	USD: 71.5-285.0 mcd		
Intensity(Iv)	NG : 112.5-360.0 mcd		
	NB : 45.0-180.0 mcd		
	@20mA/ T_s = 25°C; Tolerance: \pm 10%		
Wavelength	USD: 615.0-630.0 nm		
	NG : 520.0-540.0 nm		
	NB : 460.0-480.0 nm		
	@20mA/ T_S = 25°C; Tolerance: \pm 0.5nm		
Vf	USD : 1.6-2.4 V		
	NG : 2.7-3.9 V		
	NB : 2.7-3.9 V		
	@20mA/ T_S = 25°C ;Tolerance: \pm 0.05V		
Ir	< 10 μA @ V _R = 5 V		
Resin	Clear	Ероху	
Carrier tape	EIA 481-1A specs	Conductive black tape	
Reel	EIA 481-1A specs	Conductive black	
Label	HT standard	Paper	
Packing bag	250x230mm	Aluminum laminated bag/ no-zipper	One reel per bag
Carton	HT standard	Paper	Non-specified
	1	•	

Others:

Each immediate box consists of 5 reels. The 5 reels may not necessarily have the same lot number or the same bin combinations of Iv, λ_D and Vf. Each reel has a label identifying its specification; the immediate box consists of a product label as well.

Note: This is shipped test conditions

*Remarks: This product should be operated in forward bias. If a reverse voltage is continuously applied to the product, such operation can cause migration resulting in LED damage.

ATTENTION: Electrostatic Discharge (ESD) protection



The symbol to the left denotes that ESD precaution is needed. ESD protection for GaP and AlGaAs based chips is necessary even though they are relatively safe in the presence of low static-electric discharge. Parts built with AlInGaP, GaN, or/and InGaN based chips are **STATIC SENSITIVE devices**. ESD precaution must

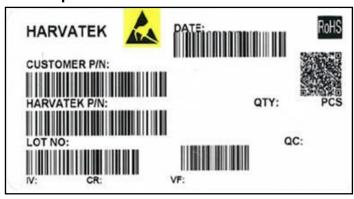
be taken during design and assembly.

If manual work or processing is needed, please ensure the device is adequately protected from ESD during the process.

Official Product HT Part No. B3803FCH-20C000112U1875				
Tentative Product	*******	******		
Specifications are subject to changes for improvement without advance notice. Proprietary data, drawings, company confidential all rights reserved.		11/11/2020	Version 1.6	Page 4/15



Label Specifications



Harvatek P/N:

B 380 3 FCH- 20C- 0001 12

Product	Package	Dice Qty	Color	Current	Series Number	Taping
B:PCB	1.6(L)x1.6(W)x0.4(H) mm	3:Single	FCH: RGB (Full	20mA	X001~XZZZ	1.Taping style
			Color)			2. Qty

Lot No.:

1 2	3	4	5	6	7	8	9	10
E 1	Α	1	Α	2	2	L	1	2
Code 1 2	Code 3	Code 4	Code 5	Code 6	Code 7	Code 8	Code 9	Code 10
	Mfg. Year	Mfg. Month	Mfg. Date	Consecuti	ve number		Special code	:
Internal Tracing Code	2020-L 2021-M 2022-P 2023-Q 2026-T 2027-V 2030-Y 2031-Z	1:Jan. 2:Feb. A:Oct. B:Nov. C:Dec.	1:A 2:B 3:C 26:Z 27:7 28:8 29:9 30:3 31:4	01-	-ZZ		000-ZZZ	

Official Product HT Part No. B3803FCH-20C000112U1875				
Tentative Product	*******	******		
Specifications are subject to changes for improvement without advance notice. Proprietary data, drawings, company confidential all rights reserved.		11/11/2020	Version 1.6	Page 5/15



Specifications Range

■Luminous Intensity (Iv) Bin:

Color	Bin Code	Spec. Range
	Q	71.50-112.5 mcd
USD	R	112.5-180.0 mcd
	S	180.0-285.0 mcd
	R	112.5-180.0 mcd
NG	S	180.0-285.0 mcd
	Т	285.0-360.0 mcd
	Р	45.00-71.50 mcd
NB	Q	71.50-112.5 mcd
	R	112.5-180.0 mcd

Note: It maintains a tolerance of ±10% on luminous intensity

■Wavelength Bin:

Color	Bin Code	Spec. Range
USD	AC	615.0-630.0 nm
	В	520.0-525.0 nm
NG	С	525.0-530.0 nm
NG	D	530.0-535.0 nm
	E	535.0-540.0 nm
	AA	460.0-465.0 nm
NB	AB	465.0-470.0 nm
IND	AC	470.0-475.0 nm
	AD	475.0-480.0 nm

Note: It maintains a tolerance of $\underline{\textbf{+}}$ 0.5nm on Wavelength Bin

Official Product HT Part No. B3803FCH-20C000112U1875				
Tentative Product	********	*****		
Specifications are subject to changes for improvement without advance notice. Proprietary data, drawings, company confidential all rights reserved.		11/11/2020	Version 1.6	Page 6/15



■Forward Voltage (Vf) Bin:

Color	Bin Code	Spec. Range
USD	E18	1.6-2.4 V
	G8	2.7-2.9 V
	H7	2.9-3.1 V
NG	Н8	3.1-3.3 V
NG	J7	3.3-3.5 V
	J8	3.5-3.7 V
	K7	3.7-3.9 V
	G8	2.7-2.9 V
	H7	2.9-3.1 V
NB	Н8	3.1-3.3 V
IND	J7	3.3-3.5 V
	J8	3.5-3.7 V
	K7	3.7-3.9 V

Note: It maintains a tolerance of $\pm 0.05 \text{V}$ on forward voltage measurements

Official Product	HT Part No. B3803FCH-20C000112U1875			
Tentative Product	********	*****		
	t to changes for improvement without advance rawings, company confidential all rights reserved.	11/11/2020	Version 1.6	Page 7/15



Product Features

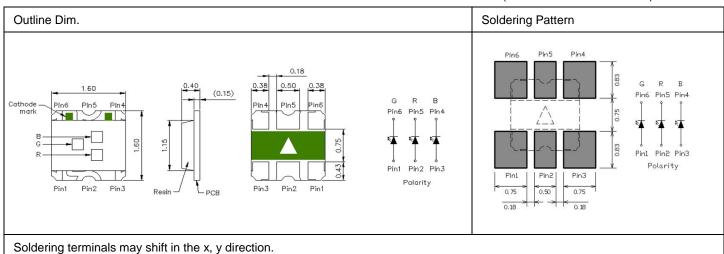
Electro-Optical Characteristics

(T_{Soldering}, 25 °C)

O a min a	Emitting Color Material		V _F	V _F (V) Wavelength λ(nm)		I _V (mcd)	Viewing													
Series Emitting	Emitting Color	Emitting Color Material	typ	max	λ_{D}	λ_{P}	Δλ	Typical	Angle $2\theta \frac{1}{2}$											
	USD	AlGalnP	GalnP 2.0	2.4	4 624	632 20	20	112.5	X=120											
	030	AlGaille	2.0	2.4	024	032	20	112.5	Y=130											
B3803FCH-20	NG	InGaN	3.3	3.9	E0E	5 20	20	400.0	X=140											
D3003FCH-20	ING IIIGAN	ING	iliGail 3.	3.3 3.9	9 525 520 30	180.0	Y=130													
	ND	In CoN	2.2	2.0	470	468	40	71.50	X=145											
	NB	InGaN	3.3	3.3 3.9	3.3 3.9	3.3 3.9	3.9	3.9	470 468	470	4/0	4/0	470	4/0	4/0	470	408	40	71.50	Y=160

Package Outline Dimension and Recommended Soldering Pattern for Reflow Soldering

(Unit:mm Tolerance: +/-0.1)



Absolute Maximum Ratings

(T_{Soldering} 25 °C)

Series	P _D (mW)	I _F (mA)	I _{FP} (mA)*	T _{OP} (°C)	T _{ST} (℃)
Color	Power	Forward	Pulse Forward	Operating	Storage
Coloi	Dissipation	Current	Current	Temperature	Temperature
USD	48	20	100	-40~+85	-40~+100
NG	78	20	80	-40~+85	-40~+100
NB	78	20	80	-40~+85	-40~+100

*Condition for I_{FP} is pulse of 1/10 duty and 0.1msec width

Official Product	HT Part No. B3803FCH-20C000112U1875			
Tentative Product	********	******		
	t to changes for improvement without advance rawings, company confidential all rights reserved.	11/11/2020	Version 1.6	Page 8/15



0%

200

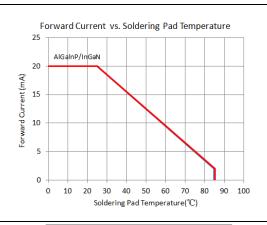
300 400

Characteristics of **B3803FCH** Forward Voltage vs. Forward Current 30 Relative Intensity VS. Wavelength 100% 25 Relative Intensity (%) Forward Current (mA) 80% 20 60% 15 USD 40% 10 5

0

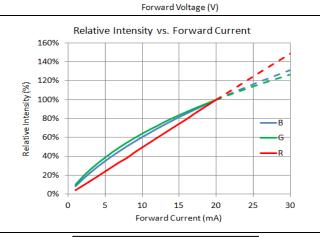
1.6

2



500 600 700 800 900

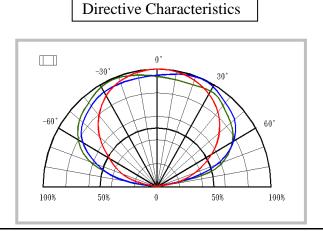
Wavelength (nm)

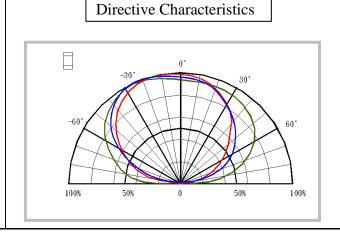


2.8

3.2

3.6





Official Product	HT Part No. B3803FCH-20C000112U1875			
Tentative Product	*******	******		
	t to changes for improvement without advance rawings, company confidential all rights reserved.	11/11/2020	Version 1.6	Page 9/15



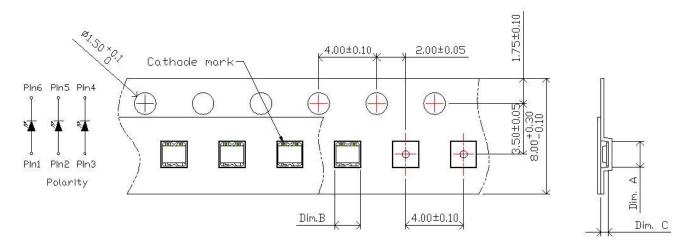
Precaution for Use

- 1. The chips should not be used directly in any type of fluid such as water, oil, organic solvent, etc.
- 2. When the LEDs are illuminating, the maximum ambient temperature should be first considered before operation.
- 3. LEDs must be stored in a clean environment. A sealed container with a nitrogen atmosphere is necessary if the storage period is over 3 months after shipping.
- 4. The LEDs must be used within 4 weeks after unpacked. Unused products must be repacked in an anti-electrostatic package, folded to close any opening and then stored in a dry and cool space.
- 5. The appearance and specifications of the products may be modified for improvement without further notice.
- 6. The LEDs are sensitive to the static electricity and surge. It is strongly recommended to use a grounded wrist band and anti-electrostatic glove when handling the LEDs.If a voltage over the absolute maximum rating is applied to LEDs, it will damage LEDs.Damaged LEDs will show some abnormal characteristics such as remarkable increase of leak current, lower turn-on voltage and getting unlit at low current.

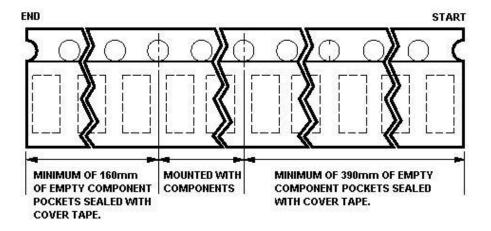
7				
Official Product	HT Part No. B3803FCH-20C000112U1875			
Tentative Product	********	******		
	t to changes for improvement without advance awings, company confidential all rights reserved.	11/11/2020	Version 1.6	Page 10/15



Packaging Tape Dimension



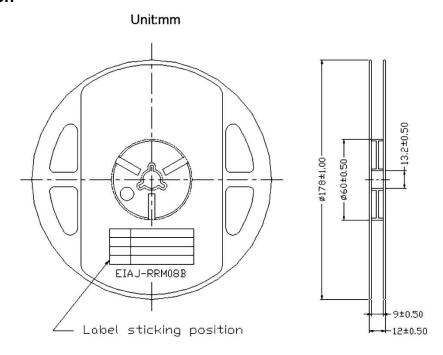
Dim. A	Dim. B	Dim. C	Qty/Reel
1.75±0.05	1.75±0.05	0.55±0.053	2K



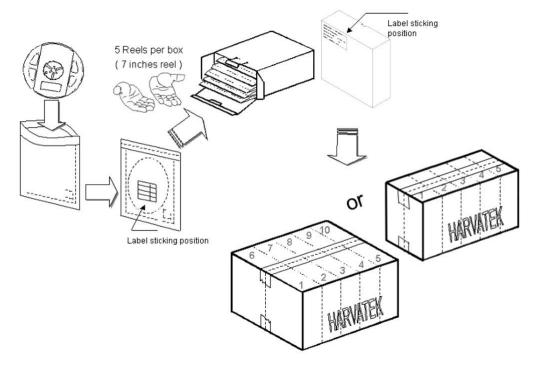
Official Product	HT Part No. B3803FCH-20C000112U1875			
Tentative Product	*******	******		
	t to changes for improvement without advance awings, company confidential all rights reserved.	11/11/2020	Version 1.6	Page 11/15



Reel Dimension



Packing



5 or 10 boxes per carton is available depending on shipment quantity.

7				
Official Product	HT Part No. B3803FCH-20C000112U1875			
Tentative Product	*********	******		
	t to changes for improvement without advance rawings, company confidential all rights reserved.	11/11/2020	Version 1.6	Page 12/15

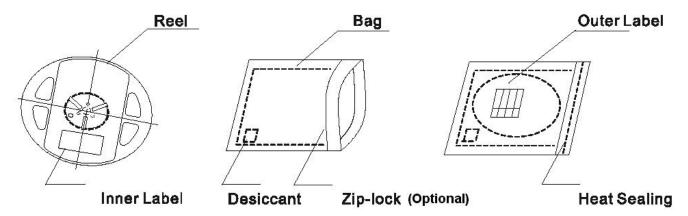


Dry Pack

All SMD optical devices are **MOISTURE SENSITIVE**. Avoid exposure to moisture at all times during transportation or storage. Every reel is packaged in a moisture protected anti-static bag. Each bag is properly sealed prior to shipment.

A humidity indicator will be included in the moisture protected anti-static bag prior to shipment.

The packaging sequence is as follows:



Baking

Baking before soldering is recommended when the package has been unsealed for 4 weeks. The conditions are as followings:

- 1. $60\pm3^{\circ}$ C ×(12~24hrs)and<5%RH, taped reel type.
- 2. $100\pm3^{\circ}$ C ×(45min~1hr), bulk type.
- 3. $130\pm3^{\circ}$ C×(15min~30min), bulk type.

Precautions

- 1. Avoid exposure to moisture at all times during transportation or storage.
- 2. Anti-Static precaution must be taken when handling GaN, InGaN, and AllnGaP products.
- 3. It is suggested to connect the unit with a current limiting resistor of the proper size. Avoid applying a reverse voltage beyond the specified limit.
- 4. Avoid operation beyond the limits as specified by the absolute maximum ratings.
- 5. Avoid direct contact with the surface through which the LED emits light.
- 6. If possible, assemble the unit in a clean room or dust-free environment.

Official Product	HT Part No. B3803FCH-20C000112U1875			
Tentative Product	********	******		
	t to changes for improvement without advance rawings, company confidential all rights reserved.	11/11/2020	Version 1.6	Page 13/15

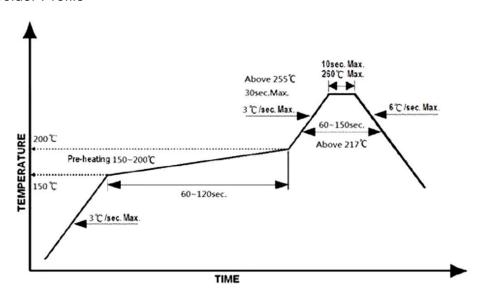


Reflow Soldering

Recommend soldering paste specifications:

- 1. Operating temp.: Above 217°C ,60~150 sec
- 2. Peak temp.:260°C Max.,10sec Max.
- 3. Reflow soldering should not be done more than two times.
- 4. Never attempt next process until the component is cooled down to room temperature after reflow.
- 5. The recommended reflow soldering profile (measured on the surface of the LED terminal) is as following:

Lead-free Solder Profile



Reworking

- Rework should be completed within 5 seconds under 260 °C.
- The iron tip must not come in contact with the copper foil.
- Twin-head type is preferred.

Cleaning

Following are cleaning procedures after soldering:

- An alcohol-based solvent such as isopropyl alcohol (IPA) is recommended.
- Temperature x Time should be 50°C x 30sec. or <30°C x 3min
- Ultrasonic cleaning: < 15W/ bath; bath volume ≤ 1liter
- Curing: 100 °C max, <3min

Official Product	HT Part No. B3803FCH-20C000112U1875			
Tentative Product	*********	******		
	t to changes for improvement without advance rawings, company confidential all rights reserved.	11/11/2020	Version 1.6	Page 14/15



Cautions of Pick and Place

- Avoid stress on the resin at elevated temperature.
- Avoid rubbing or scraping the resin by any object.
- Electric-static may cause damage to the component. Please ensure that the equipment is properly grounded. Use of an ionizer fan is recommended.

Revise History

Rev.	Descriptions	Date	Page
1.0	-	07/12/2013	-
1.1	New Form	07/04/2014	-
1.2	Renew Form	03/08/2016	-
1.3	Renew Form	11/03/2016	-
1.4	Renew Form	09/20/2017	-
1.5	Renew Form	04/26/2019	-
1.6	Add Customer Product Code	11/11/2020	P5

7					
Official Product	HT Part No. B3803FCH-20C000112U1875				
Tentative Product	*********	********			
Specifications are subject to changes for improvement without advance notice. Proprietary data, drawings, company confidential all rights reserved.		11/11/2020	Version 1.6	Page 15/15	