

SM120AF thru SM1200AF



Α

٧

Α

٧

°C

Schottky Barrier Rectifiers

20~200

0.50, 0.70, 0.85, 0.87, 0.90

125,150



DO-221AC(SMAF)

Mechanical Data

 I_F

 V_{RRM}

 $\mathsf{I}_{\mathsf{FSM}}$

 V_F

T_J max

· Case: DO-221AC (SMAF)

Primary Characteristics

Case Material : Molded Plastic. UL Flammability

Classification Rating 94V-0

Terminals: Lead free Plating (Tin Finish)
Solderable per MIL-STD-202, Method 208

· Polarity : Cathode Band

• Weight: 0.032 grams (approximate)

Features

- · Low profile package
- · Ideal for automated placement
- · Guard Ring for over voltage protection
- · Low forward voltage drop

Ordering Information							
Part No.	Remark	Package	Packing				
SM1xxAF	General						
SM1xxAF-H	Halogen Free	SMAF	10000 / Tape & Reel				
SM1xxAF-Q	AEC-Q101 qualified						

Maximum Ratings (TA=25°C unless otherwise noted)											
Parameter	Symbol	SM1 20AF	SM1 30AF	SM1 40AF	SM1 50AF	SM1 60AF	SM1 80AF	SM1 100AF	SM1 150AF	SM1 200AF	UNIT
Maximum repetitive peak reverse voltage	V_{RRM}	20	30	40	50	60	80	100	150	200	V
Maximum RMS voltage	V_{RMS}	14	21	28	35	42	56	70	105	140	V
Maximum DC blocking voltage	V_{DC}	20	30	40	50	60	80	100	150	200	V
Maximum average forward rectified current	I _F	1.0					Α				
Peak forward surge current, 8.3ms single half sine-wave superimposed on rated load	I _{FSM}	30.0						Α			
Maximum instantaneous forward voltage IF=1A @ 25°C	V _F	0.50 0.70		70	0.8	85	0.87	0.90	V		
Maximum DC Reverse Current @ Tc=25°C at Rated DC Blocking Voltage @ Tc=100°C	I _R	0.5 10 0.2 5.0				mA					
Typical junction capacitance (NOTE1)	C _j	70 60		50		35		pF			
Typical thermal resistance	$R_{\theta JC}$	50 °C						°C/W			
Operating temperature range	T_J	-55 to +125 -55 to +150					°C				
Storage temperature range	T_{STG}	-55 to +150					°C				
Marking code		SM1 20AF	SM1 30AF	SM1 40AF	SM1 50AF	SM1 60AF	SM1 80AF	1 100AF	1 150AF	1 200AF	

NOTES:

1.Measured at 1.0MHz and applied reverse voltage of 4.0V DC



SM120AF thru SM1200AF



Schottky Barrier Rectifiers

Rating and Characteristics Curves

FIG. 1-Typical Forward Current Derating Curve

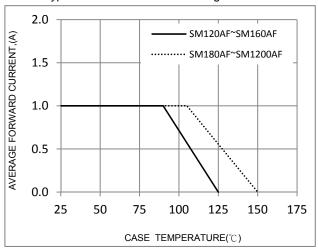


FIG. 3-Maximum Non-Repetitive Forward Surge Current

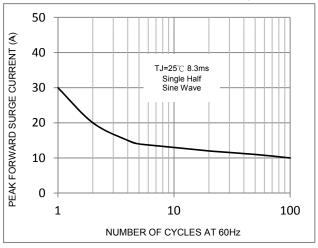


FIG. 5-Typical Junction Capacitance

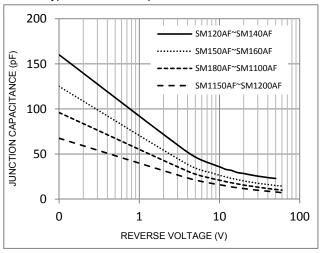


FIG. 2-Typical Forward Characteristics

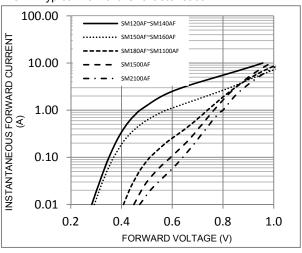
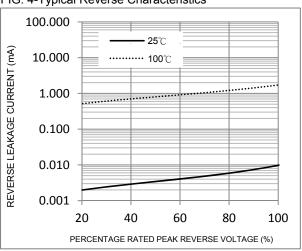


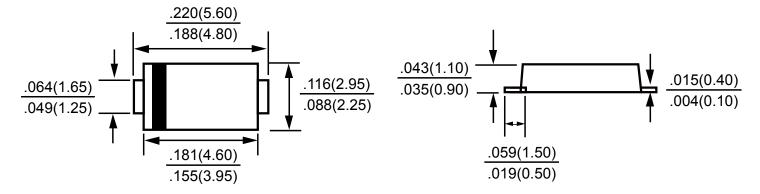
FIG. 4-Typical Reverse Characteristics





Schottky Barrier Rectifiers

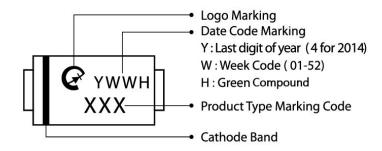
Package Outline Dimensions



DO-221AC(SMAF)

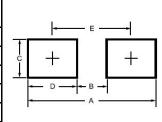
Dimensions in inches and (millimeters)

Marking Information

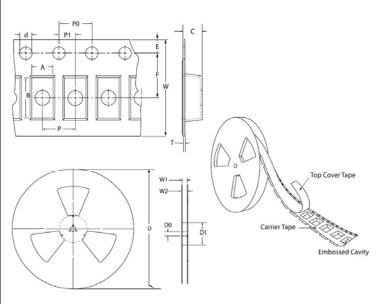


Suggested Pad Layout

Outline Dimension	SMAF (DO-221AC)			
Α	6.50			
В	1.50			
С	1.70			
D	2.50			
E	4.00			



Tape & Reel Specification							
Item	Cumbal	SMAF(mm)					
item	Symbol	DO-221AC					
Carrier width	А	3±0.1					
Carrier length	В	5.6±0.1					
Carrier depth	С	1.2±0.1					
Sprocket hole	d	1.50±0.1					
Reel outside diameter	D	330±2.0					
Feed hole diameter	D0	13.5±1					
Reel inner diameter	D1	50 (min.)					
Sprocket hole position	Е	1.75±0.1					
Punch hole position	F	5.5±0.05					
Sprocket hole pitch	Р	4.0±0.1					
Sprocket hole pitch	P0	4.0±0.05					
Embossment center	P1	2.0±0.05					
Overall tape thickness	Т	0.25±0.05					
Tape width	W	12.0±0.2					
Reel width	W2	18.4 (max)					
Reel width	W1	14.4 (max)					





Schottky Barrier Rectifiers

LEGAL DISCLAIMER

- The product is provided "AS IS" without any guarantees or warranty. In association with the product, Eris Technology Corporation, its affiliates, and their directors, officers, employees, agents, successors and assigns (collectively, the "Eris") makes no warranties of any kind, either express or implied, including but not limited to warranties of merchantability, fitness for a particular purpose, of title, or of non-infringement of third party rights.
- The information in this document and any product described herein are subject to change without notice and should not be construed as a commitment by Eris. Eris assumes no responsibility for any errors that may appear in this document.
- Eris does not assume any liability arising out of the application or use of this document or any product described herein, any Customer or user of this document or products described herein in such applications shall assume all risks of such use and will agree to hold Eris and all the companies whose products are represented on Eris website, harmless against all damages.
- No license, express or implied, by estoppels or otherwise, to any intellectual property is granted by this document or by any conduct of Eris. Product name and markings notes herein may be trademarks of their respective owners.
- Eris does not warrant or accept any liability whatsoever in respect of any products purchased through unauthorized sales channel.
- Should Customers purchase or use Eris products for any unintended or unauthorized application, Customers shall indemnify and hold Eris and its representatives harmless against all claims, damages, expenses, and attorney fees arising out of, directly or indirectly, any claim of personal injury or death associated with such unintended or unauthorized application.
- The official text is written in English and the English version of this document is the only version endorsed by Eris. Any discrepancies or differences created in the translations are not binding and have no legal effect on Eris for compliance or enforcement purposes.