



Excellent Schottky Barrier Rectifiers



Features

- · Low Forward Voltage Drop
- · Excellent High Temperature Stability
- · Excellent Barrier Rectifier Technology
- · Soft, Fast Switching Capability

Primary Characteristics							
I _F	40	Α					
V_{RRM}	150	V					
I _{FSM}	300	Α					
V_{F}	0.83	V					
T _J max	150	°C					

Mechanical Data

· Case: TO-220AB

- Case Material : Molded Plastic, UL Flammability Classification Rating 94V-0
- Terminals: Matte Tin Finish annealed over Copper leadframe.Solderable per MIL-STD-202, Method 208
- · Weight: 2.015 grams (approximate)

Ordering Information					
Part No.	Remark	Package	Packing		
EBRT40E150CT	General	TO-220AB	50 & 2000 / Tube & Box		
EBRT40E150CT-H	Halogen Free	10-220AD	30 & 2000 / Tube & box		

Maximum Ratings (TA=25°C unless otherwise noted)						
PARAMETER	SYMBOL	EBRT40E150CT	UNIT			
Maximum repetitive peak reverse voltage	V_{RRM}	150	V			
Maximum RMS voltage	V_{RMS}	105	V			
Maximum DC blocking voltage	V _{DC}	150	V			
Maximum average forward rectified current (Total) (Per Leg)	I _F	F 40 20				
Peak forward surge current, 8.3ms single half sine-wave superimposed on rated load	I _{FSM}	300	А			
Maximum Instantaneous Forward Voltage IF=3A @ 25°C IF=20A @ 25°C	V _F	0.56 Typ. 0.83 Max.	V			
Maximum DC Reverse Current @ TA=25°C at Rated DC Blocking Voltage @ TA=125°C	I _R	0.2 30	mA			
Typical Junction Capacitance (NOTE1)	C _j	1650	pF			
Typical Thermal Resistance	R _{eJC}	3	°C/W			
Operating Temperature Range	T」	-55 to +150	°C			
Storage Temperature Range	T _{STG}	-55 to +175	°C			
Marking Code		40E150CT \ T40E150CT				

NOTES:

^{1.}Measured at 1.0MHz and applied reverse voltage of 4.0V DC





Excellent Schottky Barrier Rectifiers

Rating and Characteristics Curves

FIG. 1-Typical Forward Current Derating Curve

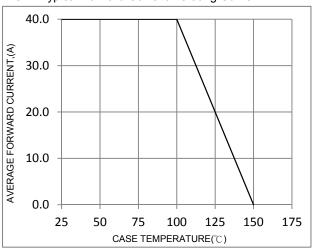


FIG. 3-Maximum Non-Repetitive Forward Surge Current

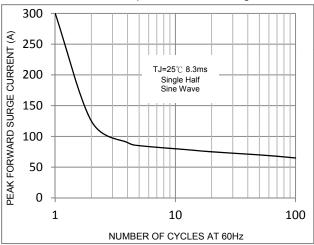


FIG. 5-Typical Junction Capacitance

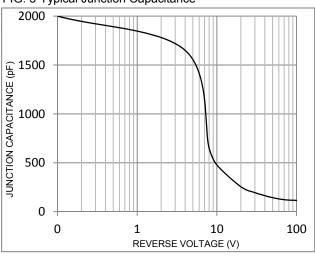


FIG. 2-Typical Forward Characteristics

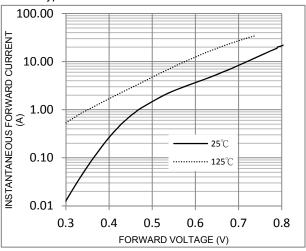
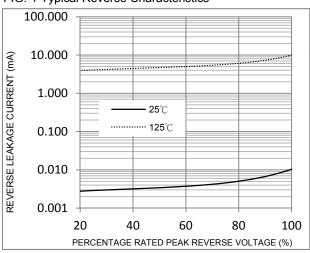


FIG. 4-Typical Reverse Characteristics

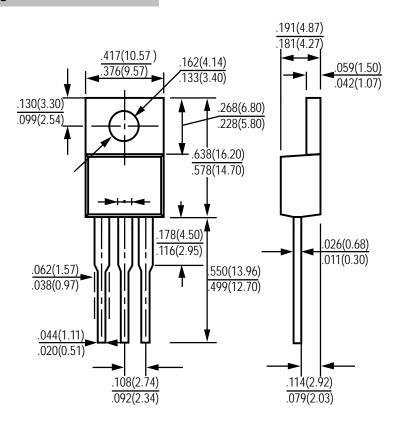






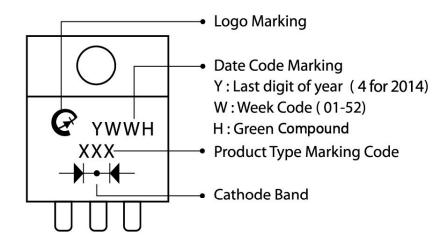
Excellent Schottky Barrier Rectifiers

Package Outline Dimensions



TO-220ABDimensions in inches and (millimeters)

Marking Information







Excellent Schottky Barrier Rectifiers

LEGAL DISCLAIMER

- The product is provided "AS IS" without any guarantees or warranty. In association with the product, Eris Technology Corporation, its affiliates, and their directors, officers, employees, agents, successors and assigns (collectively, the "Eris") makes no warranties of any kind, either express or implied, including but not limited to warranties of merchantability, fitness for a particular purpose, of title, or of non-infringement of third party rights.
- The information in this document and any product described herein are subject to change without notice and should not be construed as a commitment by Eris. Eris assumes no responsibility for any errors that may appear in this document.
- Eris does not assume any liability arising out of the application or use of this document or any product described herein, any Customer or user of this document or products described herein in such applications shall assume all risks of such use and will agree to hold Eris and all the companies whose products are represented on Eris website, harmless against all damages.
- No license, express or implied, by estoppels or otherwise, to any intellectual property is granted by this document or by any conduct of Eris. Product name and markings notes herein may be trademarks of their respective owners.
- Eris does not warrant or accept any liability whatsoever in respect of any products purchased through unauthorized sales channel.
- Should Customers purchase or use Eris products for any unintended or unauthorized application, Customers shall indemnify and hold Eris and its representatives harmless against all claims, damages, expenses, and attorney fees arising out of, directly or indirectly, any claim of personal injury or death associated with such unintended or unauthorized application.
- The official text is written in English and the English version of this document is the only version endorsed by Eris. Any discrepancies or differences created in the translations are not binding and have no legal effect on Eris for compliance or enforcement purposes.