

### **D-PAK(TO-252)**

		29

- · Ultra Low Forward Voltage Drop
- · Excellent High Temperature Stability
- Patented Super Barrier Rectifier Technology
- · Soft, Fast Switching Capability

<b>Primary Characteristics</b>				
I <sub>F</sub>	10	Α		
$V_{RRM}$	150	V		
I <sub>FSM</sub>	150	Α		
V <sub>F</sub>	0.9	V		
T <sub>J</sub> max	150	°C		

#### **Mechanical Data**

- · Case: D-PAK(TO-252)
- Case Material : Molded Plastic, UL Flammability Classification Rating 94V-0
- Terminals : Matte Tin Finish annealed over Copper leadframe.Solderable per MIL-STD-202, Method 208
- · External Lead-Free Finish

Ordering Information				
Part No.	Remark	Package	Packing	
EBRT10L150SD	RoHS Compliant	D-PAK	3000 / Tape & Reel	
EBRT10L150SD-H	Halogen Free	D-PAR	3000 / Tape & Neel	

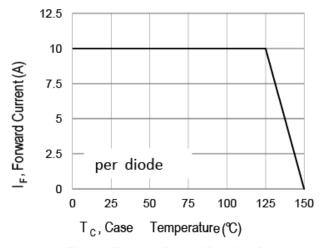
Maximum Ratings (T <sub>A</sub> =25°C unless otherwise noted)					
Parameter	Symbol	Value	Unit		
Maximum Repetitive Peak Reverse Voltage	$V_{RRM}$	150	V		
Maximum RMS Voltage	$V_{RMS}$	105	V		
Maximum Average Forward Rectified Current (per device)	<b>I</b> F(AV)	10	Α		
Peak Forward Surge Current 8.3ms Single Half Sine-Wave Superimposed on Rated Load (per device)	IFSM	150	А		
Typical Thermal Resistence (per device)	Rejc	8	°C/W		
Operating Junction Temperature Range	TJ	-55 to + 150	°C		
Storage Temperature Range	Тѕтс	-55 to + 150	°C		

Electrical Characteristics (T <sub>A</sub> =25°C unless otherwise noted) (EACH DIODE)							
Parameter	Conditions		Symbol	Min.	Тур.	Max.	Unit
Breakdown Voltage (per device)	I <sub>R</sub> =0.5mA T <sub>J</sub> =25°C		<b>V</b> BR	150	_	_	V
	I <sub>F</sub> =1A		VF	_	0.52	_	
	I <sub>F</sub> = 5A	Тл =-25°С		_	0.73	_	V
Instantaneous Forward Voltage (per device)	IF = 10A			_	0.85	0.9	
	I <sub>F</sub> =1A	Tյ=125°C		_	0.49	_	V
	I <sub>F</sub> =5A			_	0.64	_	V
	V <sub>R</sub> =105V	TJ=25°C		_	5	_	μΑ
Reverse Current (per device)	V <sub>R</sub> =150V	TJ =25°C	lr	_	_	50	μΑ
		T <sub>J</sub> =125°C		_	3	_	mA





### **Rating and Characteristics Curves**



Forward Current Derating Curve Fig.1

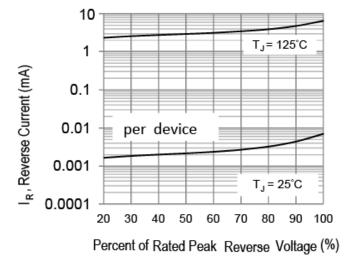


Fig.3 Typical Reverse Characteristics

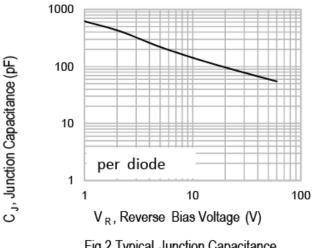


Fig.2 Typical Junction Capacitance

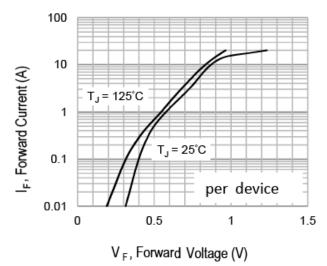
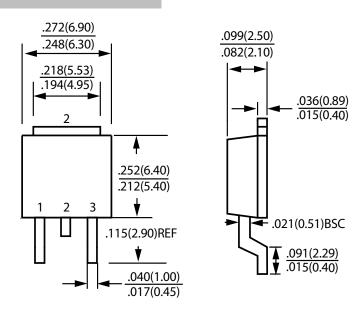


Fig.4 Typical Forward Characteristics





#### **Package Outline Dimensions**

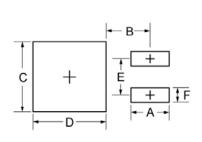


**D-PAK(TO-252)** 

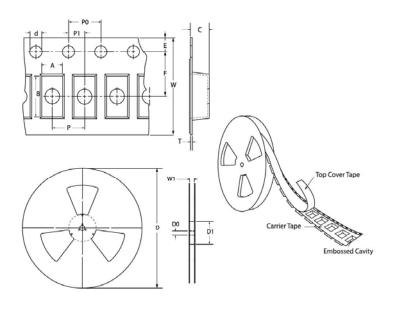
Dimensions in inches and (millimeters)

#### **Suggested Pad Layout**

Outline	D-PAK (TO-252)		
Symbol	(mm)		
А	3.00		
В	3.70		
С	6.00		
D	6.50		
E	4.60		
F	1.40		



Tape & Reel Specification					
Item	Symbol	D-PAK (TO-252			
item	Symbol	(mm)			
Carrier width	Α	6.93 ± 0.13			
Carrier length	В	10.5±0.10			
Carrier depth	С	2.72 ± 0.17			
Sprocket hole	d	1.55 ± 0.10			
Reel outside diameter	D	330 ± 2.0			
Reel inner diameter	D1	90 (min)			
Feed hole width	D0	13 (min)			
Sprocket hole position	E	1.75 ± 0.10			
Punch hole position	F	7.50 ± 0.10			
Punch hole pitch	Р	8.00 ± 0.10			
Sprocket hole pitch	P0	4.00 ± 0.2			
Embossment center	P1	2.00 ± 0.10			
Tape width	W	16.00 ± 0.3			
Reel width	W1	16.30 ± 0.9			







### LEGAL DISCLAIMER

- The product is provided "AS IS" without any guarantees or warranty. In association with the product, Eris Technology Corporation, its affiliates, and their directors, officers, employees, agents, successors and assigns (collectively, the "Eris") makes no warranties of any kind, either express or implied, including but not limited to warranties of merchantability, fitness for a particular purpose, of title, or of non-infringement of third party rights.
- The information in this document and any product described herein are subject to change without notice and should not be construed as a commitment by Eris. Eris assumes no responsibility for any errors that may appear in this document.
- Eris does not assume any liability arising out of the application or use of this document or any product described herein, any Customer or user of this document or products described herein in such applications shall assume all risks of such use and will agree to hold Eris and all the companies whose products are represented on Eris website, harmless against all damages.
- No license, express or implied, by estoppels or otherwise, to any intellectual property is granted by this document or by any conduct of Eris. Product name and markings notes herein may be trademarks of their respective owners.
- Eris does not warrant or accept any liability whatsoever in respect of any products purchased through unauthorized sales channel.
- Should Customers purchase or use Eris products for any unintended or unauthorized application. Customers shall indemnify and hold Eris and its representatives harmless against all claims, damages, expenses, and attorney fees arising out of, directly or indirectly, any claim of personal injury or death associated with such unintended or unauthorized application.
- The official text is written in English and the English version of this document is the only version endorsed by Eris. Any discrepancies or differences created in the translations are not binding and have no legal effect on Eris for compliance or enforcement purposes.