

# ERS220P thru ERS2200P



# **Schottky Barrier Rectifiers**



**SOD-123F** 

Primary Characteristics				
I <sub>F</sub>	2	Α		
$V_{RRM}$	20~200	V		
I <sub>FSM</sub>	40	Α		
$V_{F}$	0.52 \ 0.66 \ 0.83 \ 0.87 \ 0.90	V		
T <sub>J</sub> max	125、150	°C		

#### **Mechanical Data**

• Cases : SOD-123F

 Case Material : Molded Plastic. UL Flammability Classification Rating 94V-0

Terminals: Lead free Plating (Tin Finish)
Solderable per MIL-STD-202, Method 208

Polarity : Cathode BandExternal Lead-Free Finish

• Weight: 0.015 grams (approximate)

#### **Features**

- Ideal for Surface Mount Applications
- · Easy Pick and Place
- · Built-In Strain Relief
- · Fast Switching Speed

Ordering Information					
Part No.	Remark	Package	Packing		
ERS2xxxP	RoHS Compliant				
ERS2xxxP-H	Halogen Free	SOD-123F	3000 / Tape & Reel		
ERS2xxxP-Q	AEC-Q101 qualified				

Maximum Ratings (TA=25°C unless otherwise noted)										
Parameter	Symbol	ERS 220P	ERS 230P	ERS 240P	ERS 260P	ERS 280P	ERS 2100P	ERS 2150P	ERS 2200P	Unit
Maximum Repetitive Peak Reverse Voltage	$V_{RRM}$	20	30	40	60	80	100	150	200	V
Maximum RMS Voltage	$V_{RMS}$	14	21	28	42	56	70	105	140	V
Maximum DC Blocking Voltage	$V_{DC}$	20	30	40	60	80	100	150	200	V
Maximum Average Forward Rectified Current	I <sub>F</sub>	I <sub>F</sub> 2.0					Α			
Peak Forward Surge Current 8.3ms Single Half Sine-Wave Superimposed on Rated Load	I <sub>FSM</sub>	40.0						Α		
Maximum Instantaneous Forward Voltage IF=2A @ 25°C	V <sub>F</sub>	0.52 0.66		0.66	0.	83	0.87	0.90	V	
Maximum DC Reverse Current @ TA=25°C at Rated DC Blocking Voltage @ TA=100°C	I <sub>R</sub>	0.5 30		0.2 15			mA			
Typical Junction Capacitance (NOTE1)	C <sub>j</sub>		117		93	6	60	38	31	pF
Typical Thermal Resistance	$R_{ heta JC}$	43					°C/W			
Operating Temperature Range	T <sub>J</sub>	-55 to +125				-55 to +150			°C	
Storage Temperature Range	T <sub>STG</sub>	-55 to +150				°C				
Marking Code		T2	T3	T4	T6	Т8	TA	ТВ	TC	

#### NOTES:

1.Measured at 1.0MHz and applied reverse voltage of 4.0V DC



### **Schottky Barrier Rectifiers**

#### **Rating and Characteristics Curves**

FIG. 1-Typical Forward Current Derating Curve

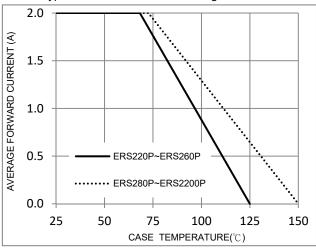


FIG. 3-Maximum Non-Repetitive Forward Surge Current

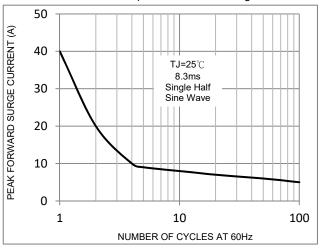


FIG. 5-Typical Junction Capacitance

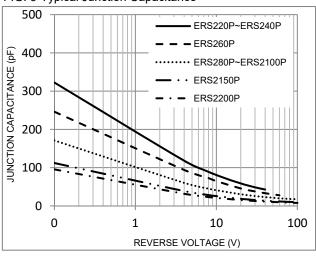


FIG. 2-Typical Forward Characteristics

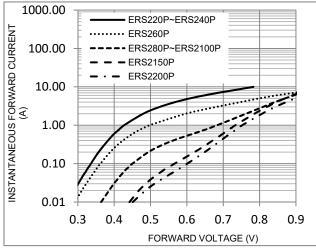
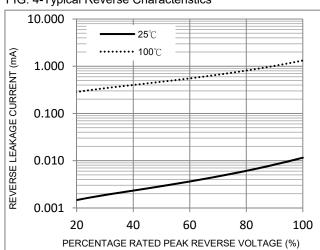
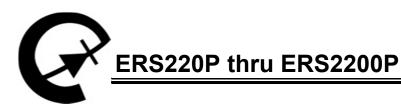


FIG. 4-Typical Reverse Characteristics

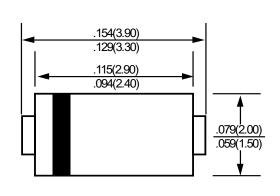


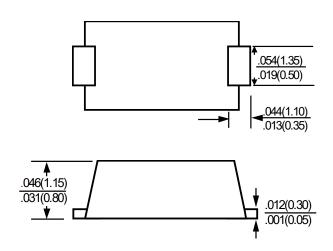




## **Schottky Barrier Rectifiers**

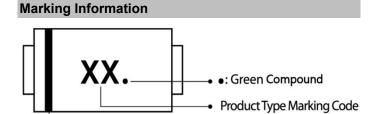
#### **Package Outline Dimensions**





SOD-123F

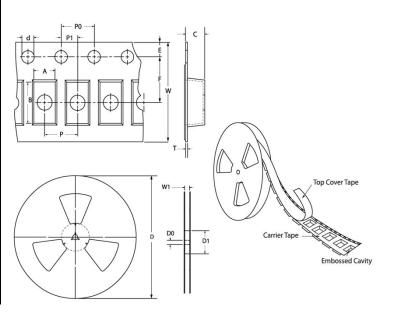
Dimensions in inches and (millimeters)



Cathode Band

Suggested Pad Layout						
Outline Dimension	SOD-123F (mm)	<b>←</b> E →				
А	4.20					
В	1.52	] ¦   +           +				
С	1.80	]				
D	1.34	D→ B → A				
E	2.86					

Tape & Reel Specification				
Item	Symbol	SOD-123F		
item	Gymbol	(mm)		
Carrier width	Α	2.05 ± 0.1		
Carrier length	В	4.01 ± 0.1		
Carrier depth	С	1.32 ± 0.1		
Sprocket hole	d	2.00 ± 0.1		
Reel outside diameter	D	178 (max)		
Reel inner diameter	D1	50 (min)		
Feed Hole diameter	D0	13.3 ± 0.1		
Sprocket hole position	E	1.75 ± 0.1		
Punch hole position	F	3.5 ± 0.1		
Punch hole pitch	Р	4.0 ± 0.1		
Sprocket hole pitch	P0	4.0 ± 0.1		
Embossment center	P1	2.0 ± 0.05		
Overall tape thickness	Т	0.24 ± 0.03		
Tape width	W	8.0 ± 0.03		
Reel width	W1	9.3 ± 1		





### **Schottky Barrier Rectifiers**

#### LEGAL DISCLAIMER

- The product is provided "AS IS" without any guarantees or warranty. In association with the product, Eris Technology Corporation, its affiliates, and their directors, officers, employees, agents, successors and assigns (collectively, the "Eris") makes no warranties of any kind, either express or implied, including but not limited to warranties of merchantability, fitness for a particular purpose, of title, or of non-infringement of third party rights.
- The information in this document and any product described herein are subject to change without notice and should not be construed as a commitment by Eris. Eris assumes no responsibility for any errors that may appear in this document.
- Eris does not assume any liability arising out of the application or use of this document or any product described herein, any Customer or user of this document or products described herein in such applications shall assume all risks of such use and will agree to hold Eris and all the companies whose products are represented on Eris website, harmless against all damages.
- No license, express or implied, by estoppels or otherwise, to any intellectual property is granted by this document or by any conduct of Eris. Product name and markings notes herein may be trademarks of their respective owners.
- Eris does not warrant or accept any liability whatsoever in respect of any products purchased through unauthorized sales channel.
- Should Customers purchase or use Eris products for any unintended or unauthorized application, Customers shall indemnify and hold Eris and its representatives harmless against all claims, damages, expenses, and attorney fees arising out of, directly or indirectly, any claim of personal injury or death associated with such unintended or unauthorized application.
- The official text is written in English and the English version of this document is the only version endorsed by Eris. Any discrepancies or differences created in the translations are not binding and have no legal effect on Eris for compliance or enforcement purposes.