



Schottky Barrier Rectifiers



DO-214	AC(SMA	4)

Features

- · High current capability
- · High surge current capability
- · Low reverse current

Primary Characteristics				
I _F	5	Α		
V_{RRM}	20~200	V		
I _{FSM}	100	Α		
V _F	0.55, 0.7, 0.85, 0.87, 0.90	V		
T _J max	125 , 150	°C		

Mechanical Data

- · Case: DO-214AC(SMA)
- · Case Material: Molded Plastic. UL Flammability Classification Rating 94V-0
- Terminals : Lead free Plating (Tin Finish) Solderable per MIL-STD-202, Method 208
- · Polarity : Cathode Band
- Weight: 0.062 grams (approximate)

Ordering Information					
Part No.	Remark	Package	Packing		
SM5xxA	General				
SM5xxA-H	Halogen Free	SMA	5000 / Tape & Reel		
SM5xxA-Q	AEC-Q101 qualified	1			

Maximum Ratings (TA=25°C unless otherwise noted)											
PARAMETER	SYMBOL	SM 520A	SM 530A	SM 540A	SM 550A	SM 560A	SM 580A	SM 5100A	SM 5150A	SM 5200A	UNIT
Maximum repetitive peak reverse voltage	V_{RRM}	20	30	40	50	60	80	100	150	200	V
Maximum RMS voltage	V_{RMS}	14	21	28	35	42	56	70	105	140	V
Maximum DC blocking voltage	V_{DC}	20	30	40	50	60	80	100	150	200	V
Maximum average forward rectified current	I _F					5					Α
Peak forward surge current, 8.3ms single half sine-wave superimposed on rated load	I _{FSM}	100					Α				
Maximum Instantaneous Forward Voltage IF=5A @ 25°C	V _F	0.55 0.70			0.8	85	0.87	0.90	V		
Maximum DC Reverse Current @ TA=25°C at Rated DC Blocking Voltage @ TA=100°C	I _R	0.5 10 0.2 5.0						mA			
Typical Junction Capacitance(NOTE1)	C_{j}	300 250 150 110				110	pF				
Typical Thermal Resistance	$R_{ heta JC}$	15					°C/W				
Operating Temperature Range	T_J	-55 to +125 -55 to +150						°C			
Storage Temperature Range	T_{STG}	-55 to +150					°C				
Marking Code		SM 520A	SM 530A	SM 540A	SM 550A	SM 560A	SM 580A	SM 5100A	SM 5150A	SM 5200A	

NOTES:

1.Measured at 1.0MHz and applied reverse voltage of 4.0V DC





Schottky Barrier Rectifiers

Rating and Characteristics Curves

FIG. 1-Typical Forward Current Derating Curve

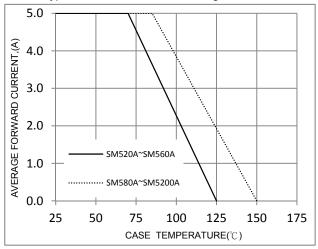


FIG. 3-Maximum Non-Repetitive Forward Surge Current

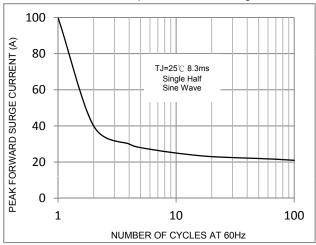


FIG. 5-Typical Junction Capacitance

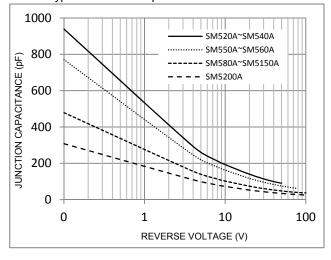


FIG. 2-Typical Forward Characteristics

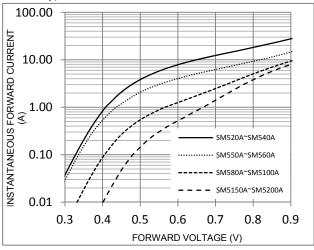
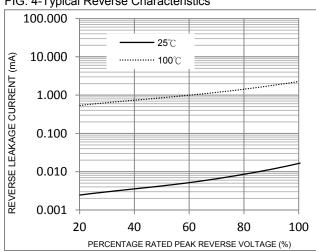


FIG. 4-Typical Reverse Characteristics

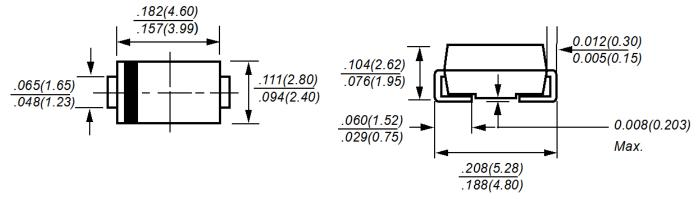






Schottky Barrier Rectifiers

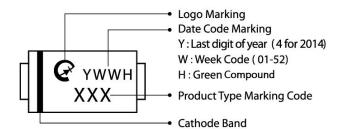
Package Outline Dimensions



DO-214AC(SMA)

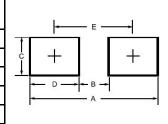
Dimensions in inches and (millimeters)

Marking Information

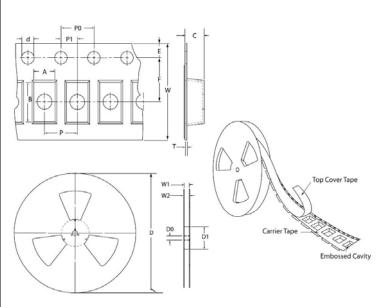


Suggested Pad Layout

Dimension	Outline	SMA (DO-214AC)
А		6.50
В		1.50
С		1.70
D		2.50
E	·	4.00



Tape & Reel Specification					
ITEM	SYMBOL	SMA(mm)			
	STWIDOL	DO-214AC			
Carrier width	Α	2.9(max)			
Carrier length	В	5.9(max)			
Carrier depth	С	2.66(max)			
Sprocket hole	d	1.50±0.1			
Reel outside diameter	D	330±2.0			
Feed hole diameter	D0	13.5±1			
Reel inner diameter	D1	50 (min.)			
Sprocket hole position	E	1.75±0.1			
Punch hole position	F	5.5±0.05			
Sprocket hole pitch	Р	4.0±0.1			
Sprocket hole pitch	P0	4.0±0.1			
Embossment center	P1	2.0±0.05			
Overall tape thickness	Т	0.6 (max)			
Tape width	W	12.0±0.3			
Reel width	W2	18.4 (max)			
Reel width	W1	14.4 (max)			







Schottky Barrier Rectifiers

LEGAL DISCLAIMER

- The product is provided "AS IS" without any guarantees or warranty. In association with the product, Eris Technology Corporation, its affiliates, and their directors, officers, employees, agents, successors and assigns (collectively, the "Eris") makes no warranties of any kind, either express or implied, including but not limited to warranties of merchantability, fitness for a particular purpose, of title, or of non-infringement of third party rights.
- The information in this document and any product described herein are subject to change without notice and should not be construed as a commitment by Eris. Eris assumes no responsibility for any errors that may appear in this document.
- Eris does not assume any liability arising out of the application or use of this document or any product described herein, any Customer or user of this document or products described herein in such applications shall assume all risks of such use and will agree to hold Eris and all the companies whose products are represented on Eris website, harmless against all damages.
- No license, express or implied, by estoppels or otherwise, to any intellectual property is granted by this document or by any conduct of Eris. Product name and markings notes herein may be trademarks of their respective owners.
- Eris does not warrant or accept any liability whatsoever in respect of any products purchased through unauthorized sales channel.
- Should Customers purchase or use Eris products for any unintended or unauthorized application, Customers shall indemnify and hold Eris and its representatives harmless against all claims, damages, expenses, and attorney fees arising out of, directly or indirectly, any claim of personal injury or death associated with such unintended or unauthorized application.
- The official text is written in English and the English version of this document is the only version endorsed by Eris. Any discrepancies or differences created in the translations are not binding and have no legal effect on Eris for compliance or enforcement purposes.