



Excellent Schottky Barrier Rectifiers

ITO-220AB

Features

- Low Forward Voltage Drop
- Excellent High Temperature Stability
- Excellent Barrier Rectifier Technology
- · Soft, Fast Switching Capability

Primary Characteristics

۱ _F	20	А
V _{RRM}	45	V
I _{FSM}	150	А
I _F =10A @ V _F	0.53	V
T _J max	150	°C

Mechanical Data

- Case : ITO-220AB
- Case Material : Molded Plastic, UL Flammability Classification Rating 94V-0
- Terminals : Matte Tin Finish Annealed Over Copper Leadframe. Solderable per MIL-STD-202, Method 208

Ordering Informatio

Ordering mornation					
Part No.	Remark	Package	Packing		
EBRP20L45FCT	RoHS Compliant	ITO-220AB	50 / Tube		
EBRP20L45FCT-H	Halogen Free	110-220AD			

Maximum Ratings (TA=25°C unless otherwise noted)

Parameter	Symbol	EBRP20L45FCT	Unit
Maximum Repetitive Peak Reverse Voltage	V _{RRM}	45	V
Maximum RMS Voltage	V _{RMS}	31.5	V
Maximum DC Blocking Voltage	V _{DC}	45	V
Maximum Average Forward Rectified Current (Total) (Per Leg)	I _F	20 10	A
Peak Forward Surge Current 8.3ms Single Half Sine- Wave Superimposed on Rated Load	I _{FSM}	150	А
Instantaneous Forward Voltage (Per Diode) IF=5A @ 25°C IF=10A @ 25°C	V _F	0.38 Тур. 0.53 Мах.	V
Reverse Current at Rated DC Blocking Voltage (Per Diode) @ TJ=25°C @ TJ=125°C	I _R	0.5 Max. 35 Typ.	mA
Typical Junction Capacitance (NOTE 1)	CJ	860	pF
Typical Thermal Resistance	R _{θJC}	3	°C/W
Operating Temperature Range	TJ	-55 to +150	°C
Storage Temperature Range	T _{STG}	-55 to +150	°C
Marking Code		P20L45FCT \ 20L45FCT	

NOTES :

1.Measured at 1.0MHz and applied reverse voltage of 4.0V DC.



Pb RoHS

Excellent Schottky Barrier Rectifiers

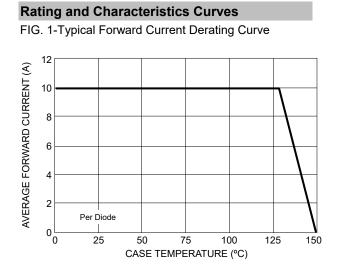


FIG. 2-Typical Forward Characteristics

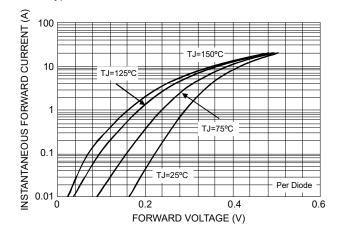


FIG. 3-Typical Junction Capacitance

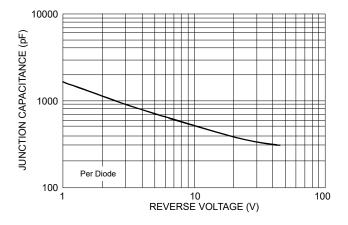
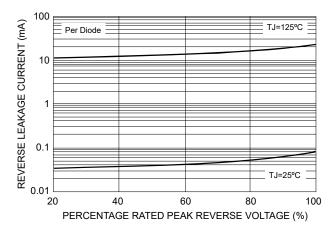


FIG. 4-Typical Reverse Characteristics

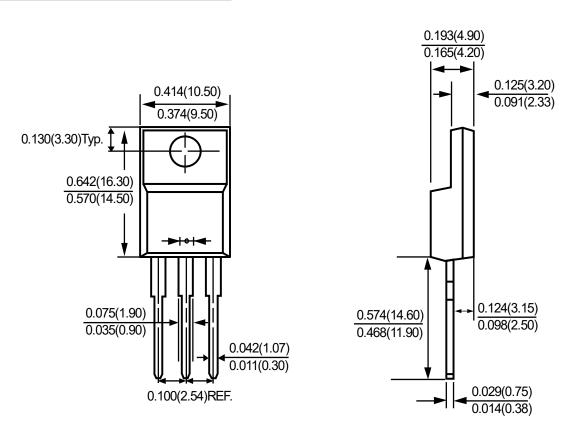






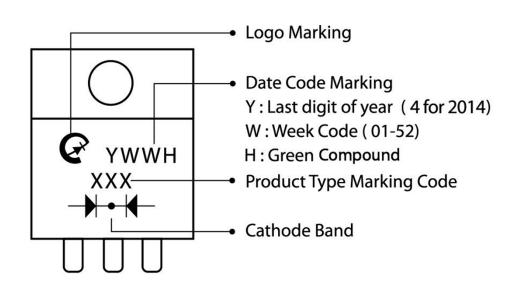
Excellent Schottky Barrier Rectifiers

Package Outline Dimensions



ITO-220AB Dimensions in inches and (millimeters)

Marking Information







Excellent Schottky Barrier Rectifiers

LEGAL DISCLAIMER

- The product is provided "AS IS" without any guarantees or warranty. In association with the product, Eris Technology Corporation, its affiliates, and their directors, officers, employees, agents, successors and assigns (collectively, the "Eris") makes no warranties of any kind, either express or implied, including but not limited to warranties of merchantability, fitness for a particular purpose, of title, or of non-infringement of third party rights.
- The information in this document and any product described herein are subject to change without notice and should not be construed as a commitment by Eris. Eris assumes no responsibility for any errors that may appear in this document.
- Eris does not assume any liability arising out of the application or use of this document or any product described herein, any Customer or user of this document or products described herein in such applications shall assume all risks of such use and will agree to hold Eris and all the companies whose products are represented on Eris website, harmless against all damages.
- No license, express or implied, by estoppels or otherwise, to any intellectual property is granted by this document or by any conduct of Eris. Product name and markings notes herein may be trademarks of their respective owners.
- Eris does not warrant or accept any liability whatsoever in respect of any products purchased through unauthorized sales channel.
- Should Customers purchase or use Eris products for any unintended or unauthorized application, Customers shall indemnify and hold Eris and its representatives harmless against all claims, damages, expenses, and attorney fees arising out of, directly or indirectly, any claim of personal injury or death associated with such unintended or unauthorized application.
- The official text is written in English and the English version of this document is the only version endorsed by Eris. Any discrepancies or differences created in the translations are not binding and have no legal effect on Eris for compliance or enforcement purposes.