

# SM220A thru SM2200A



## **Schottky Barrier Rectifiers**



#### **Features**

- · Low profile package
- · Ideal for automated placement
- · Guard Ring for over voltage protection
- · Low forward voltage drop

<b>Primary Characteristics</b>					
I <sub>F</sub>	2	Α			
$V_{RRM}$	20~200	V			
I <sub>FSM</sub>	50	Α			
V <sub>F</sub>	0.50 , 0.70 , 0.85 , 0.87 , 0.90	V			
T <sub>J</sub> max	125,150				

#### **Mechanical Data**

· Case: DO-214AC(SMA)

 Case Material : Molded Plastic. UL Flammability Classification Rating 94V-0

Terminals: Lead free Plating (Tin Finish)
Solderable per MIL-STD-202, Method 208

· Polarity : Cathode Band

Weight: 0.062 grams (approximate)

(	Ordering Information						
	Part No.	Remark	Package	Packing			
	SM2x0A	General					
	SM2x0A-H	Halogen Free	SMA	5000 / Tape & Reel			
	SM2x0A-Q	AEC-Q101 qualified					

Maximum Ratings (TA=25°C unless otherwise noted)											
PARAMETER	SYMBOL	SM 220A	SM 230A	SM 240A	SM 250A	SM 260A	SM 280A	SM 2100A	SM 2150A	SM 2200A	UNIT
Maximum repetitive peak reverse voltage	$V_{RRM}$	20	30	40	50	60	80	100	150	200	V
Maximum RMS voltage	$V_{RMS}$	14	21	28	35	42	56	70	105	140	V
Maximum DC blocking voltage	$V_{DC}$	20	30	40	50	60	80	100	150	200	V
Maximum average forward rectified current	I <sub>F</sub>	2.0				Α					
Peak forward surge current, 8.3ms single half sine-wave superimposed on rated load	I <sub>FSM</sub>	50.0					Α				
Maximum Instantaneous Forward Voltage IF=2A @ 25°C	V <sub>F</sub>	0.50 0.70		0.	85	0.87	0.90	V			
Maximum DC Reverse Current @ TA=25°C at Rated DC Blocking Voltage @ TA=100°C	I <sub>R</sub>	0.5 15 0.2 5.0					mA				
Typical Junction Capacitance(NOTE1)	C <sub>j</sub>	125 70 55 4			40	pF					
Critcal rate of rise of revrse voltage (rated VR,Tj=25°C)	dV/dt	10,000					V/us				
Typical Thermal Resistance	$R_{\theta JC}$	40 °C					°C/W				
Operating Temperature Range	TJ	-55 to +125 -55 to +150					°C				
Storage Temperature Range	T <sub>STG</sub>	-55 to +150					°C				
Marking Code		SM 220A	SM 230A	SM 240A	SM 250A	SM 260A	SM 280A	SM 2100A	SM 2150A	SM 2200A	

### NOTES:

1.Measured at 1.0MHz and applied reverse voltage of 4.0V DC



## SM220A thru SM2200A



## **Schottky Barrier Rectifiers**

### **Rating and Characteristics Curves**

FIG. 1-Typical Forward Current Derating Curve

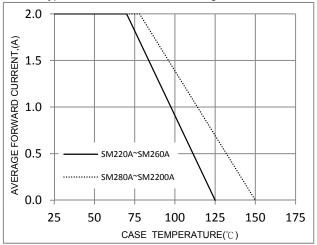


FIG. 3-Maximum Non-Repetitive Forward Surge Current

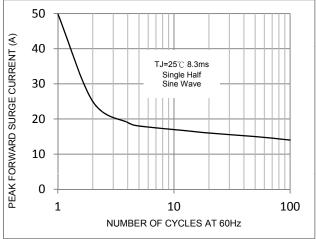


FIG. 5-Typical Junction Capacitance

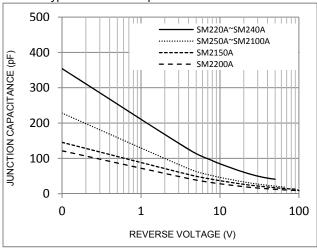


FIG. 2-Typical Forward Characteristics

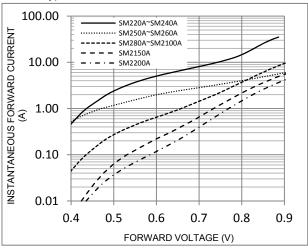
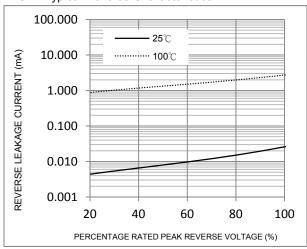


FIG. 4-Typical Reverse Characteristics



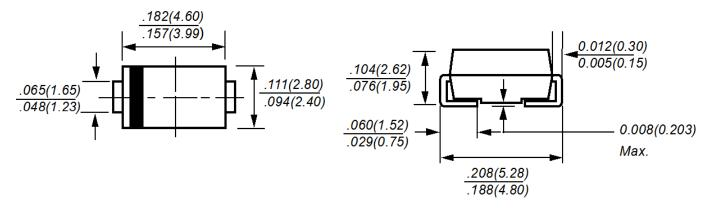


# SM220A thru SM2200A



# **Schottky Barrier Rectifiers**

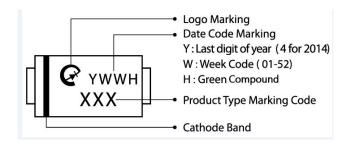
### **Package Outline Dimensions**



## DO-214AC(SMA)

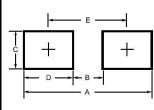
Dimensions in inches and (millimeters)

### **Marking Information**

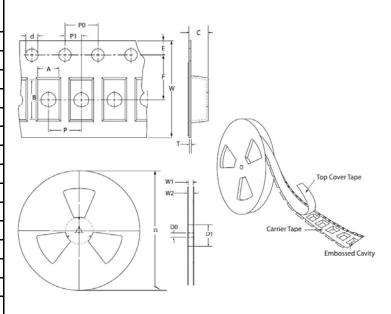


### **Suggested Pad Layout**

Outline Dimension	SMA (DO-214AC)
А	6.50
В	1.50
С	1.70
D	2.50
E	4.00



Tap & Reel Specification					
ITEM	CVMDOL	SMA(mm)			
I I EIVI	SYMBOL	DO-214AC			
Carrier width	Α	2.9(max)			
Carrier length	В	5.9(max)			
Carrier depth	С	2.66(max)			
Sprocket hole	d	1.50±0.1			
Reel outside diameter	D	330±2.0			
Feed hole diameter	D0	13.5±1			
Reel inner diameter	D1	50 (min.)			
Sprocket hole position	Е	1.75±0.1			
Punch hole position	F	5.5±0.05			
Sprocket hole pitch	Р	4.0±0.1			
Sprocket hole pitch	Po	4.0±0.1			
Embossment center	P1	2.0±0.05			
Overall tape thickness	Т	0.6 (max)			
Tape width	W	12.0±0.3			
Reel width	W2	18.4 (max)			
Reel width	W1	14.4 (max)			





# **Schottky Barrier Rectifiers**

### LEGAL DISCLAIMER

- The product is provided "AS IS" without any guarantees or warranty. In association with the product, Eris Technology Corporation, its affiliates, and their directors, officers, employees, agents, successors and assigns (collectively, the "Eris") makes no warranties of any kind, either express or implied, including but not limited to warranties of merchantability, fitness for a particular purpose, of title, or of non-infringement of third party rights.
- The information in this document and any product described herein are subject to change without notice and should not be construed as a commitment by Eris. Eris assumes no responsibility for any errors that may appear in this document.
- Eris does not assume any liability arising out of the application or use of this document or any product described herein, any Customer or user of this document or products described herein in such applications shall assume all risks of such use and will agree to hold Eris and all the companies whose products are represented on Eris website, harmless against all damages.
- No license, express or implied, by estoppels or otherwise, to any intellectual property is granted by this document or by any conduct of Eris. Product name and markings notes herein may be trademarks of their respective owners.
- Eris does not warrant or accept any liability whatsoever in respect of any products purchased through unauthorized sales channel.
- Should Customers purchase or use Eris products for any unintended or unauthorized application, Customers shall indemnify and hold Eris and its representatives harmless against all claims, damages, expenses, and attorney fees arising out of, directly or indirectly, any claim of personal injury or death associated with such unintended or unauthorized application.
- The official text is written in English and the English version of this document is the only version endorsed by Eris. Any discrepancies or differences created in the translations are not binding and have no legal effect on Eris for compliance or enforcement purposes.